

Construction Market Activity & Outlook

Groundsure & The Association of Cornish Property Professionals

Presented by: <u>Allan Wilén</u>, Economics Director, <u>Glenigan</u>

Date: 19th September 2019



About Glenigan

Glenigan provides market intelligence on the UK construction industry. Glenigan uses a robust research process to deliver timely and comprehensive construction project, company and market intelligence:

- Database over 17 years totalling almost 10 million planning applications
- Planning application data collection from all 464 UK local authorities
- A dedicated team of over 100 expert web & telephone researchers
- 10,000 unique non-planning projects a year from industry contacts
- Expert analysis, detailed market interpretation, data-driven forecasts and bespoke analysis



Glenigan Benefits



Increase Sales

Boost sales, win contracts, specify your products, find new work opportunities...whatever your business, success means having an edge – which is just what Glenigan gives you.



Insights & Custom Research

Whether you need insight into the industry as a whole, specific to your sector, sales regions or even competitors, Glenigan should be your first choice.



Marketing

Effective marketing and campaign planning both depend on having dependable information on the markets in which you operate.

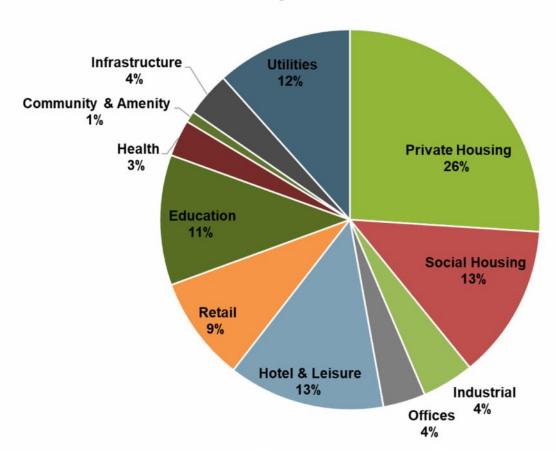


Construction Leads API

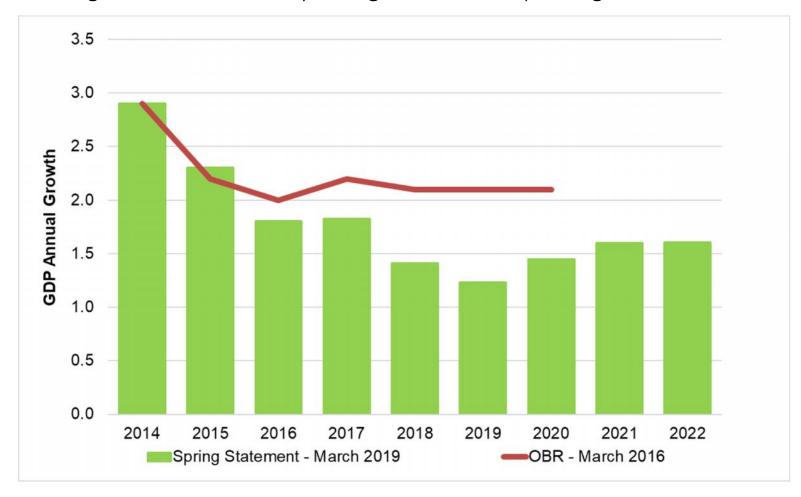
Sell faster, market quicker, and see the big picture in seconds with the seamless and automated construction leads API from Glenigan.

Cornish Construction Market

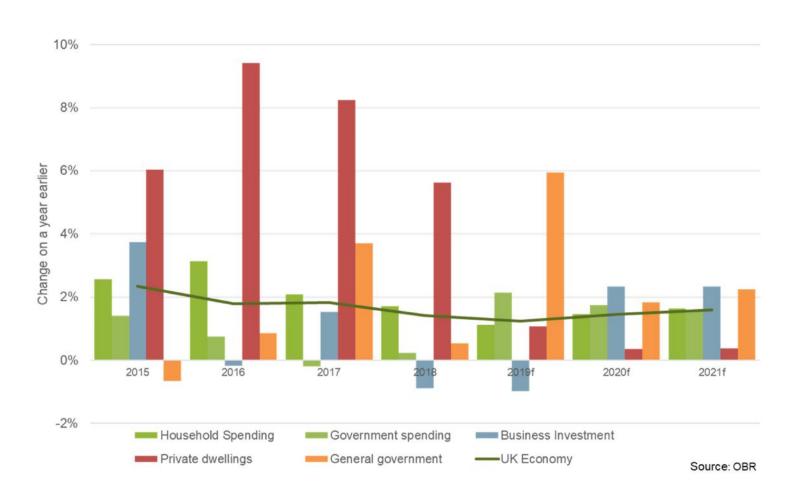
Value of Project Starts in Cornwall



Weak growth in UK economy hitting construction spending



UK Economic Growth & Investment



Construction Outlook to 2020

- Weak economic growth and continued political uncertainty overshadowing overall construction activity this year:
 - Deterring business investment
 - Weaker housing market activity
 - Subdued Government funded investment
 - Bright spots offer opportunities in different sectors & regions
- Brighter prospects for 2020 as:
 - Greater political certainty helps lift investor confidence
 - Strengthening in private housing activity
 - Increase in public sector investment
 - Rise in civil engineering work
- Forecast assumes UK leaves EU with an agreement and transitional period

Construction Starts to 2020

£ million	2017	2018	2019f	2020f
Private Housing	21,212	18,811	17,837	19,312
Social Housing	6,996	6,239	6,348	6,513
Industrial	4,460	4,418	4,230	4,384
Offices	4,444	4,569	4,434	4,558
Retail	2,405	2,340	2,176	2,021
Hotel & Leisure	4,165	3,767	3,823	3,892
Education	5,689	6,148	5,632	5,972
Health	2,155	2,451	2,338	2,433
Community & Amenity	1,513	868	763	824
Civil Engineering	5,663	5,055	5,670	5,883
Total	58,703	53,941	53,250	55,791

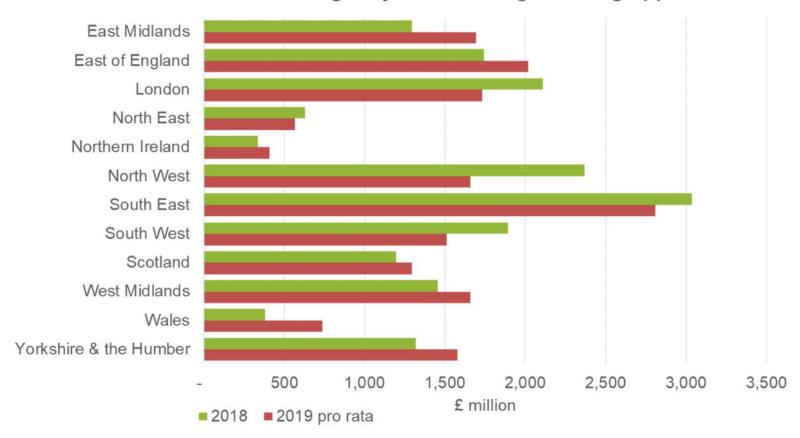
Private Housing Project Approvals



N.B. Includes residential projects of all sizes, residential units on non-residential schemes and conversions. Source: Glenigan

Housing pipeline cooling

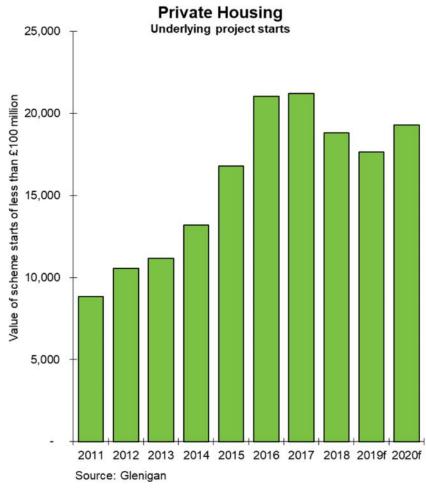
Private Housing Projects Securing Planning Approval



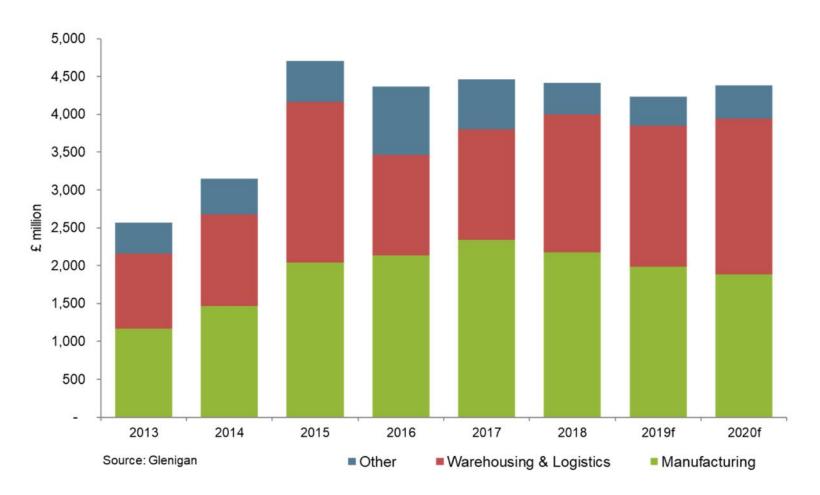
Private Housing – Strong supply, faltering demand

- Greater Supply:
 - Planning reform
 - Planning approvals still strong
- Demand constrained:
 - Weaker employment & earnings growth
 - Household budgets squeezed
 - Political & economic uncertainty dampening buyer confidence
 - Help to Buy initiative supporting new house sales

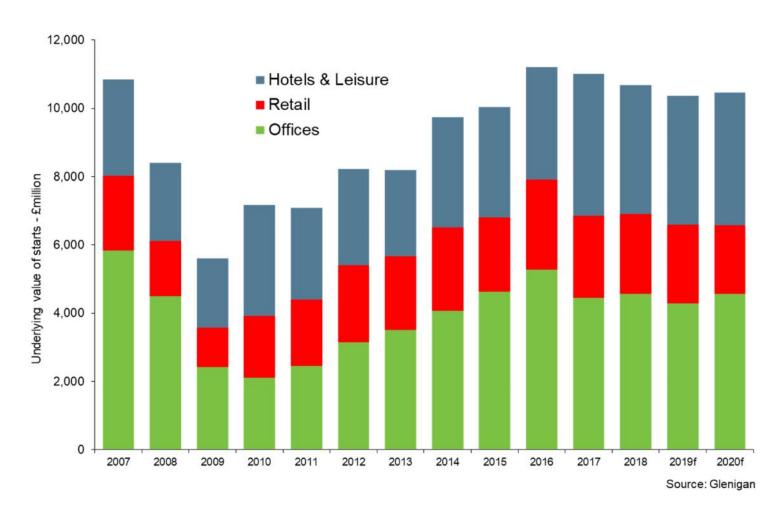




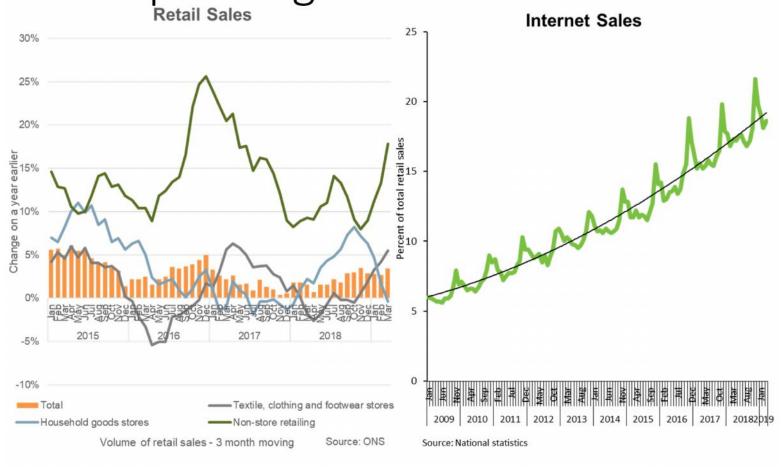
Industrial: Internet drives growth in logistics space



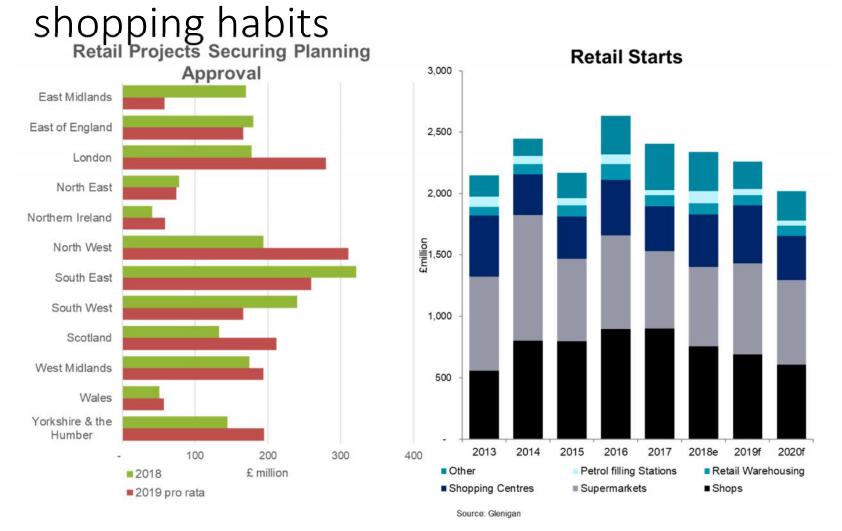
Commercial Outlook Stabilises



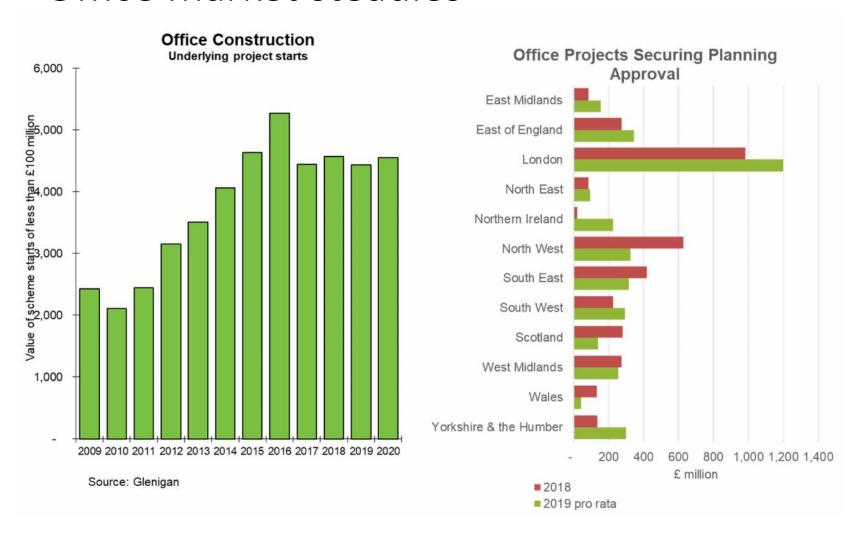
Consumer Spending Habits



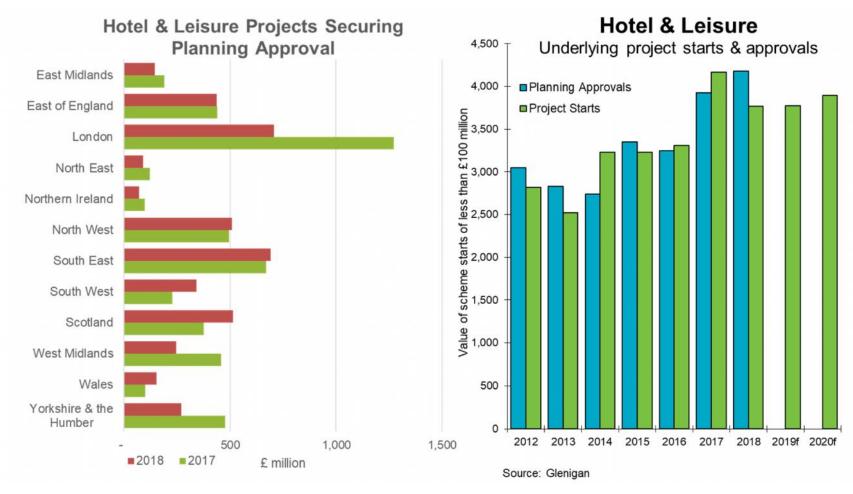
Retailers respond to changing shapits



Office market steadies

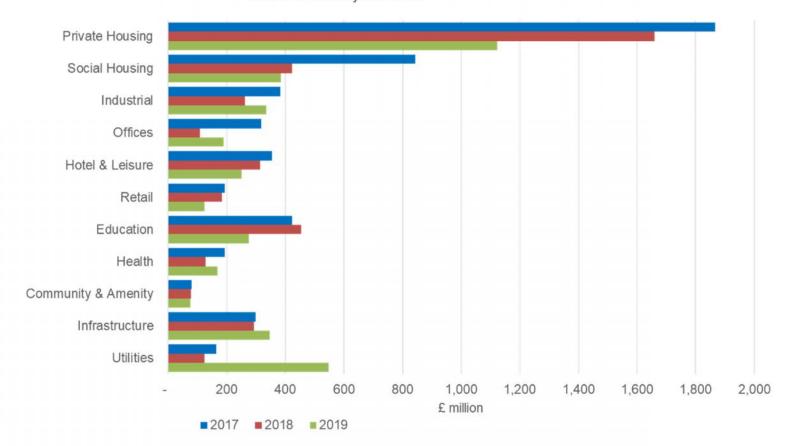


Hotel & Leisure

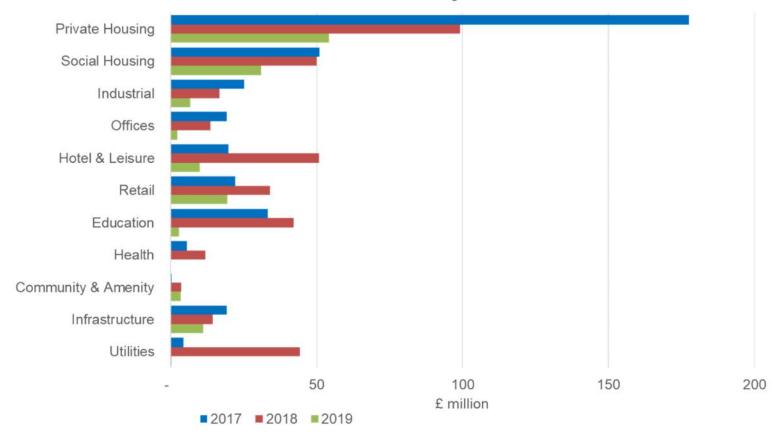


Construction Activity in the South West

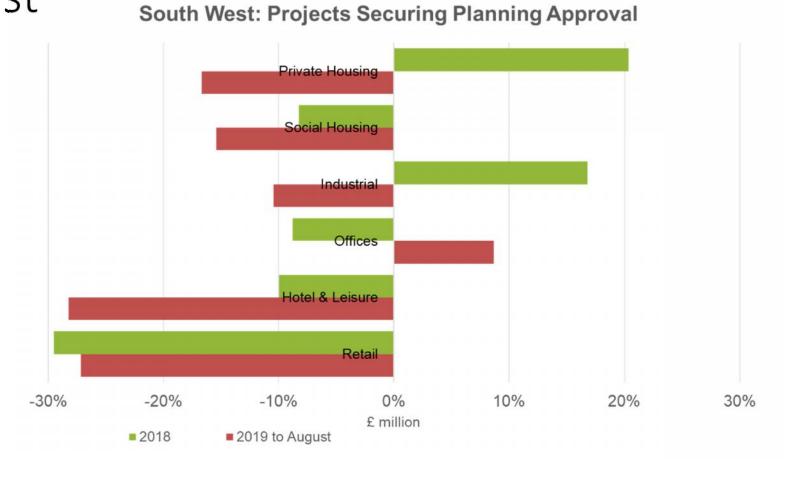
South West Project Starts



Cornish Construction Activity Cornwall Project Starts



Residential & Commercial Pipeline in South
West
South West Projects Securing Planning Approval



Construction Starts to 2020

Change on previous year	2017	2018	2019f	2020f
Private Housing	1%	-11%	-5%	8%
Social Housing	-12%	-11%	2%	3%
Industrial	2%	-1%	-4%	4%
Offices	-16%	3%	-3%	3%
Retail	-9%	-3%	-7%	-7%
Hotel & Leisure	26%	-10%	1%	2%
Education	-21%	8%	-8%	6%
Health	-17%	14%	-5%	4%
Community & Amenity	24%	-43%	-12%	8%
Civil Engineering	-29%	-11%	12%	4%
Total	-8%	-8%	-1%	5%



Allan Wilén

Economics Director, Glenigan

T: 0207 715 6433

E: allan.wilen@glenigan.com

W: www.glenian.com





